



EMMAVILLE PRIMARY SCHOOL

WEEKLY NEWS BULLETIN

WORKING IN PARTNERSHIP WITH PARENTS

















High Times for Year 5!

Year 5 have had a brilliant few days in North Yorkshire at the High Adventure Outdoor Activity Centre. The children were kept busy with a carousel of fun activities that pushed them right out of their comfort zones and challenged them to think out of the box. From zip-lining, fencing and orienteering, to canoeing, camp fires and weaselling through boulders, every moment was filled with amazing memories. The children were an absolute credit to the school and their parents, giving maximum effort, supporting each other and showing great housekeeping skills (bed-making, lunch preparation and sweeping duties, all done with a smile!).

Mr Saddington, Miss McKean and Mr Elliott.





Friday 12th July '24













What a fantastic time we all had at our end of year toddler party and we look forward to welcoming you all back on Wednesday 18th September.

Giovanna and Leanne

















NON UNIFORM DAY!

Friday 19th July Non School Uniform Day

A £1 contribution in aid of School Fund would be most welcome.

On Monday 1st July, Year 2 spent a great morning at the Central Mosque in Newcastle. We enjoyed learning lots about the religion of Islam with Brother Khadim. The children both asked and answered some brilliant questions and were very enthusiastic about the RE work we have been doing in class. Brother Khadim was very impressed and even e-mailed school to say the children were a real credit to Emmaville. Well done Year 2!

Mrs Johnson and Miss Woolard


This Year I... Charlie, Gateshead

Reception



Caitlyn and Charlie - Gateshead

Congratulations to the children who have had their Writer of the Month board.



Archie and Jude - Newcastle

une

Writers of the Month



Courtney and Harry - Scotland



Sheep

Lambs walk minutes after they are born!

A female Sheep is called a fam. Sheep are raised on a farm. For their wool Meat and milk. They are happiest when they live in a group called a flock.





Eleanor and Harrison - England



courtney

En moville

Enmaville phinty school
Crawcrook
Newcastle
NELO 4ND.

July 1th 2024

Dear Brother Khading

ove Shops startly

In whiting to thank you for showing me around the Newcastle Crentral mosque.

My favourite thing was when I bearnt how to Pray and to lister to the words that I didn't understand because it was in Aribick. I liked when Gruco can be in the mosque.

about new things and I didntkrow that
a first babets wond was sakan it is a very

The mosaux was insurged thank yourch

Jayden, Wales



Ella and Rosa - Northern Ireland





Ava and Jayden - Wales

Year 2



Frankie and Ivy - Southern Europe




Brooke and Lana - Northern Europe



Introdution The plants lige cycle
Plants dispuse their seeds in diggrent ways.

Explotion
If you gove this plant a
little nudge all the seeds
pop-out and plant new
seeds.





Wind

Some plants are light
and easy to blow away.

When you blow the plants
you are helping the plants.

Water
Some seeds gloat and water
brings them to anouther
place.





Animals.

Some animals eat seeds and poor them out other seeds stick to animals with hooks.

by lana

The Helmet Sized Hole in time

One super sunny Saturday, Jeff and his friends were making the most of the weather by visiting Vindolanda. Jeff was bored because the museum was dull, but he still stuck with his friends because he knew they were near the new exhibit on armour. Once they reached the armour exhibit, Jeff waited for his friends to leave. Once his friends were gone Jeff approached one of the armour stands with a black helmet on. It was a glistening silver colour and had a red line of feathers on top. Jeff had to try it on so, he picked it up and put it on his head...


Suddenly, he felt dizzy, his world was a blur and his mind was spinning. His head was so sore that he closed his eyes. And then everything stopped, Jeff opened his eyes and found him-self sitting behind a table sized rock but he was no longer wearing a helmet!? He carefully stood up and looked over the rock. He saw Romans; clashing swords and shooting arrows, fighting, and charging and shouting and cries. Jeff's jaw dropped as he knew exactly where and when he was.

Charlie, Asia





Emily and Freddie - Africa



Emily and Charlie - Asia

How to make Telekinesis

Telekinesis is a very strong power. You can pick up objects without using your hands. You can mind read, and you can even solve impossible equations if you have telekinesis. Follow on to know how to make telekinesis.

To make telekinesis there are five steps, and I am going to take you over these five steps. By the end, you will have a potion of telekinesis.

This is what you will need:

- · A bucket of sand melting into glass under the Sarah sun
- A cherry bursting out with blood as sits next to Halley's comet
- A bucket of lake blood as the solar eclipse starts
- · A pot of blue fire when it gets struck by lightning
- · A blue flower turning dusty as a Texas storm starts

Method

Firstly, go to a fresh lake with a cup and walk around it until you see sand in the lake. When you have seen sand in the lake fill your cup with water and sand. You will then want to leave this under a shade for one hour and thirty minutes. When this has been left for an hour and thirty minutes go home and blend it for two minutes after that leave it in a bowl.

Next, go to a farm and pick a blue flower when it's dusty. When you have done this, wash it in blue water then squeeze it. WARNING: if this is not done properly, this can lead to several shocks. If done properly though, put it in a lar in the freezer.

When this has been completed, go and got a red blood cherry next to Halley's comet. Then go and burn this. BE careful though, because if it is not done right, this can lead to evaporations of fire. When burning the cherry put it on 50 degree heat. When you are finished, bring all the dust with you and put the other bits in the bin. If you bring all of the melted stuff, from the cherry, the potion won't work properly and it can have weird effects on your body. Such as eczerna rashes, and even scars. After this put the dust in a bucket of ice.

When the day falls, and when the werewolf howls, go and find a blue fire when lighting has struck. When you have found this ,put it in a steel cage and bring it home. When your home, put this in a green couldron on minus 3 degrees for 1 hour. This has to be exactly 1 hour, other wise the cauldron will explode and it can cause a really bad gas explosion.

After you have done all this, bring a cup and wait for a solar eclipse to start. Wait next to a lake when this happens. When it starts, the lake will turn red. Grab your bucket and get a cup full of this red lake. When done bring it home.

Mixing ingredients

Take all the ingredients that you have gathered and blend this for 20 minutes. Now you have your telekinesis potion - enjoy.

byTheo





Amber and Theo - Oceania



Florence and Oliver - Antarctica

Dear year 6 cubil

constats! Some mall it to the second becar and last Mar of school (by the way, the best year is reception). Will will love year 6, and to make sure you alo, whist behaving I have but together some tills.

Which I think will really improve your experience of year 6.

Firstly, What to excert i don't expect work, work and no fun because in "leap 6, "Its the otherite. In compliting we made conceptionts, in PE we challed cricket, counders and current, and the trip to landon was amarcing. Jont expect SATS to be the holdest thing EVER (the build-up is WAY harder than the actual SATS).

qualaties needed in Year 6:

Se Mature, as you are tobe treated as a rate model for the founder children. You don't have to be a goods-though.

AS you are one of the Mest Kids in the school most of the Younger Kids Wik UP to you not just because of the size difference to to the because they armive you (probably).

Hardworking

work hard and try your best to active your souls.

Resilient

Be resident, don't let anywithing get inbetween you and your wals.

RESPONSIBLE

Be resconsible for becomen and



Enjoy Year 6, Adam



Archie and Libby - South America





Adam and Lydia - North America

Year 6





Monday 15th July Activity Day for the winning House Team

> Monday 15th July, 7pm Year 6 Leavers Performance



Friday 19th July
Non School Uniform Day
A £1 contribution in aid of
School Fund would be most welcome

Friday 19th July School closes for the summer holiday



Monday 2nd September School reopens

"If I am thinking correctly," said Pooh,
"a new baby is probably undoubtedly the
grandest gift that could ever be."

"A grand gift indeed."

Congratulations to
Oliver (England)
on the birth of his baby brother Jacob.



If you would like to book your child into Breakfast or After School club, please email Giovanna Stirling: giovannastirling@emmavilleprimary.org.uk

Please remember that there will be no After School Club on Friday 19th July.

School Attendance - Week Ending 05.07.24

Year 6: North America	100%	South America	96.7%
Year 5: Antarctica	91.1%	Oceania	95.3%
Year 4: Africa	96.0%	Asia	94.0%
Year 3: Northern Europe	88.4%	Southern Europe	96.4%
Year 2: Northern Ireland	99.2%	Wales	94.4%
Year 1: England	93.5%	Scotland	95.7%
EYFS: Gateshead	94.2%	Newcastle	94.6%
Crawcrook	94.8%		

Whole school attendance 95.1%

Congratulations to North America for 100% attendance last week.

Music:

** New for 2024/2025! ** Penny Whistle Lessons

Richard Scott will be available to teach the Penny Whistle to children in Years 4,5 and 6. If your child has enjoyed the whole class lessons in Year 3, this will be a great opportunity for them to continue to learn within a small group or on their own!

Please contact the music teachers, by the end of term, if you would like your child start lessons in September. This will enable them to arrange their timetables.

Please see our web-site for more information:

https://www.emmavilleprimary.org.uk/web/external_musicians/611949

Kate Jarvis





Salto UK, our school uniform suppliers, have informed us that the deadline date for the new academic year uniform orders is:

Saturday 20th July '24



Marvellous Makers has arrived!
Our Summer Reading Challenge launched on Saturday 6th July. Children can join up, at any of our Gateshead Libraries.
It is simple to join

- Visit your local library, sign up for a library ticket for FREE!
- Ask to join the Summer Reading Challenge, collect your Marvellous Makers folder pack and stickers.
- Visit the library twice over the Summer Holidays and collect rewards along the way.
- On your last visit, collect your medal!

Check out Gateshead Libraries on social media to find out about all the Children's events, we have running through the school holidays.

With Thanks Maria Walker Gateshead Libraries

Stars of the Week

Head Teacher - Harriet (Northern Ireland)
For being incredibly brave and resilient, and for giving me lovely cuddles.

North America - Lydia M For such a good work ethic.

South America - Elia
For being so supportive around school this week.

Antarctica - The whole class For an incredible class assembly!

Oceania - The whole class For a fantastic class assembly.

Africa - Reggie Mac
For his positive attitude in school.

Asia - Charlie A
For great resilience.

Northern Europe - Chloe
For being so interested in her learning and taking her learning home.

Southern Europe - Imogen
For her beautiful presentation and always fully applying herself across all subjects.

Northern Ireland - Heidi For her amazing contributions during our visit to the Mosque.

Wales - Scarlett

For maturing during her time in Y2 and becoming a very sensible young lady.

England - Rhiley
For her brilliant attitude to learning and super growth mindset.

Scotland - Harley
For being kind, patient and caring towards all children.

Gateshead - George F For his fantastic fact file.

Newcastle - Olivia F For always doing her best.

Crawcrook Nursery - Lewis
For super knowledge and enthusiasm in group times.

School Cook - George (Northern Ireland)
For wonderful manners at lunchtime.