Friday 14th January

L.O. To start writing a rags to riches tale.



Innovation...

Today you are going to begin writing your story using your story map from yesterday!

Look at your plan from yesterday and retell your partner your introduction and build up.



Writing your opening an build up

- Title

Can you think of a title for your story? It might be your character's name or it be something different.

-Opening

Introduce your main character! Use your story map to help you, but add more detail. You are trying to paint a picture in the readers mind!

-Build up

New paragraph!

Tell the reader why your main character is sad, lonely or how they are being unfairly treater.


What should all sentences contain?


	5 star writing 🧫
\checkmark	Capital letter to start my sentence.
\square	→ I see a dog.
\checkmark	Punctuation to end my sentence.
\square	Where is the dog?"
\checkmark	Use finger spaces. The dog is brown.
\square	
\checkmark	Use neat handwriting.
\square	
\checkmark	My sentence makes sense.
\square	



I will now demonstrate writing my "rags to riches" tale using my story map.









Writing is a process - it takes time!

This shows some of the processes author JK Rowling went through to write Harry Potter.







See if you can edit your work to improve it or correct any mistakes you may have made.